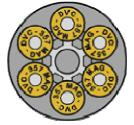
ICORE Match Results (SEIPS Match—March 25, 2006)



Auto Users are coded in blue. Copies of the stage descriptions are located at the end of the scores.

Dam dem Feruns

Deni	nis Larsen	23.84		
Rex	Hanson	32.48		
Eric	Streeper	33.61		
Vinc	e Moats	35.99		
Jeff	Shainholtz	40.38		
Rick	x Palmer	42.3		
Cliff	Sing	42.63		
Tim	Moats	44.42		
Jim 1	Mason	44.46		
Tyle	r Moats	45.49		
-	nis Sampson	45.9		
	Graham	50.57		
Tim	Egan	51.65		
	n Saxton	58.31		
Dan	Bevilacqua	63.47		
	1			

Stop the Insanity

	00.07
Dennis Larsen	22.97
Jeff Shainholtz	35.31
Tyler Moats	36.94
Rex Hanson	38.92
Zeb Graham	39.48
Vince Moats	42.25
Cliff Sing	44.93
Jim Mason	45.84
Tim Moats	48.38
Dennis Sampson	49.5
Rick Palmer	49.83
Tim Egan	49.96
Eric Streeper	59.03
Allen Saxton	60.17
Dan Bevilacqua	69.43

Accuracy is Everything

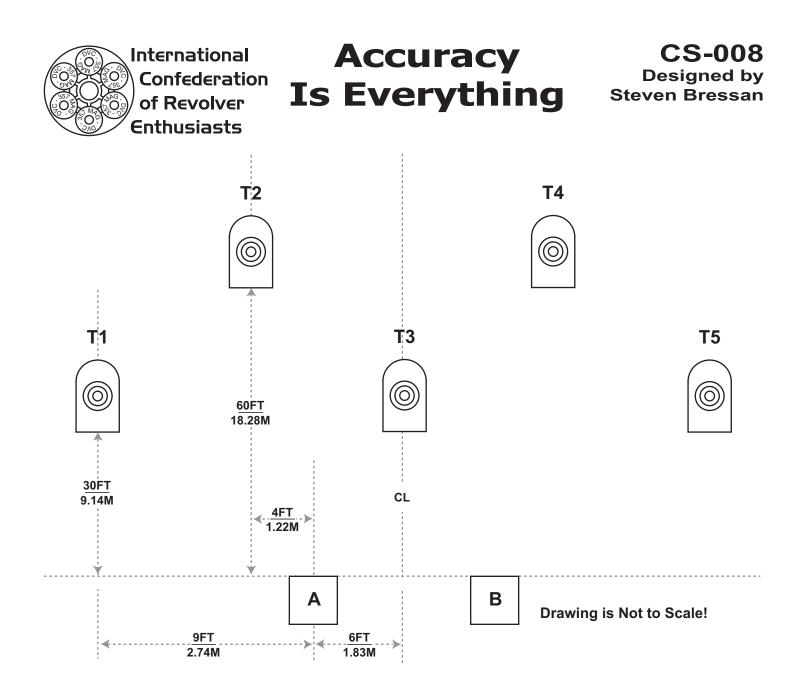
30.59 33.61
35.00
37.77
40.74
48.56
49.22
52.18
54.66
57.16
57.23
61.34
67.18
67.71
69.94

Thread the Needle

Dennis Larsen	15.56
Jeff Shainholtz	18.02
Tyler Moats	21.52
Dennis Sampson	24.71
Cliff Sing	24.76
Rex Hanson	26.15
Jim Mason	27.26
Tim Moats	27.39
Eric Streeper	28.88
Tim Egan	30.46
Rick Palmer	31.87
Vince Moats	39.28
Zeb Graham	40.30
Allen Saxton	48.76
Dan Bevilacqua	60.17

Bill Drill to Third Power

Dennis Larsen	19.15
Rick Palmer	24.62
Tim Moats	26.86
Dennis Sampson	26.95
Tyler Moats	27.09
Rex Hanson	27.11
Tim Egan	28.36
Zeb Graham	28.57
Cliff Sing	37.23
Jim Mason	37.43
Jeff Shainholtz	38.81
Dan Bevilacqua	39.58
Vince Moats	41.31
Eric Streeper	41.43
Allen Saxton	51.76

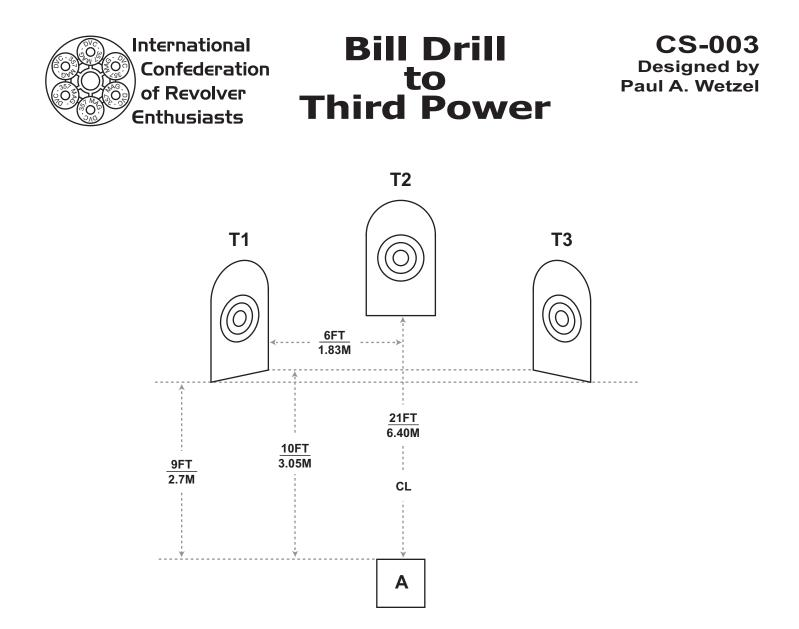


Start Position: Standing in Box A or Box B, facing downrange, hands relaxed at sides. **Procedure:**

At start signal engage appropriate targets, then move to other box and engage appropriate targets. From Box A engage only T1 thru T3 with only two (2) rounds each in any order, LEFT HAND UNSUPPORTED. From Box B engage only T3 thru T5 with only two (2) rounds each in any order, RIGHT HAND UNSUPPORTED. Scoring: Shots Limited Targets: 5 NRA D-1 paper Rounds: 12 maximum Start: Audible Stop: Last shot Penalties: Per the ICORE rulebook. Foot faults, extra shots, extra hits, procedurals and misses +5 seconds per occurrence.

Stage Setup: Place targets per drawing dimensions. Set targets T1 thru T5 at standard height with top of target 1.65 m (5 feet 6 inch) +/- 5cm (2 inches) from ground. Alignment is shown to centerlines of boxes and targets, unless otherwise noted.

Shooting boxes are approximately 1m x 1m (3 feet x 3 feet).



Drawing is Not to Scale!

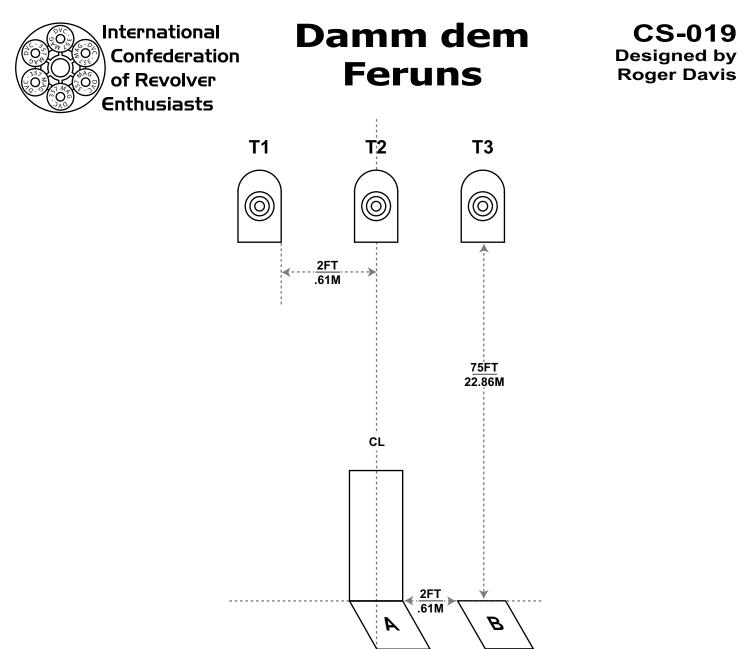
Start Position: Standing in Box A, facing downrange, hands above respective shoulders. **Procedure:**

At start signal, engage T1 with only six (6) rounds, then perform a mandatory reload and engage T2 with only six (6) rounds, then perform a mandatory reload and engage T3 with only six (6) rounds. At shooter's preference, targets may be reversed in order, but must be shot in sequence from left to right or right to left. One procedural to be assessed for shooting targets out of sequence.

Scoring: Shots Limited Targets: 3 NRA D-1 paper Rounds: 18 maximum Start: Audible Stop: Last shot Penalties: Per the ICORE rulebook. Foot faults, extra shots, extra hits, procedurals and misses +5 seconds per occurrence.

Stage Setup: Place targets per drawing dimensions. Set targets T1 thru T3 at standard height with top of target 1.65 m (5 feet 6 inch) +/- 5cm (2 inches) from ground. Alignment is shown to centerlines of boxes and targets, unless otherwise noted.

Shooting boxes are approximately 1m x 1m (3 feet x 3 feet).



Drawing is Not to Scale!

Start Position: Standing in Box A or Box B, facing downrange, hands relaxed at sides. Procedure:

String 1: From Box A, at start signal, engage T1 thru T3 with two (2) rounds each in any order from **LEFT** side of barricade.

String 2: From Box A, at start signal, engage T1 thru T3 with two (2) rounds each in any order from **RIGHT** side of barricade.

String 3: From Box B, at start signal, engage T1 thru T3 with two (2) rounds each in any order, standing. **Scoring:** Shots Limited

Targets: 3 NRA D-1 paper


Rounds: 18 maximum

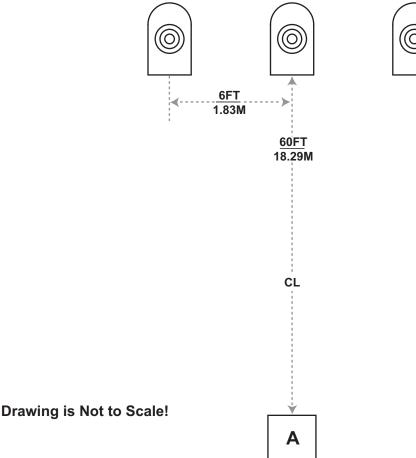
Start: Audible

Stop: Last shot

Penalties: Per the ICORE rulebook. Foot faults, extra shots, extra hits, procedurals and misses +5 seconds per occurrence.

Stage Setup: Place targets per drawing dimensions. Set targets T1 thru T3 at standard height with top of target 1.65 m (5 feet 6 inch) +/- 5cm (2 inches) from ground. Alignment is shown to centerlines of boxes and targets, unless otherwise noted. Barricade is xx m (2 feet) wide, minimum. Shooting boxes are approximately 1m x 1m (3 feet x 3 feet).





Start Position:

String 1: Standing in Box A, facing downrange, hands relaxed at sides.

String 2: Standing in Box A, facing uprange, hands above respective shoulders.

Procedure:

String 1: At start signal engage T1 thru T3 with only two (2) rounds each in any order, perform a mandatory reload and re-engage T1 thru T3 with only two (2) rounds each in any order.

String 2: At start signal, assume mandatory prone position and engage T1 thru T3 with only two (2) rounds each in any order.

Scoring: Shots Limited Targets: 3 NRA D-1 paper Rounds: 18 maximum Start: Audible

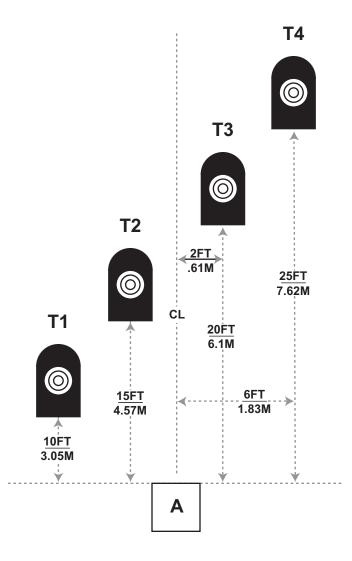
Stop: Last shot

Penalties: Per the ICORE rulebook. Foot faults, extra shots, extra hits, procedurals and misses +5 seconds per occurrence. Failure to go prone incurs a single procedural.

Stage Setup: Place targets per drawing dimensions. Set targets T1 thru T3 at standard height with top of target 1.65 m (5 feet 6 inch) +/- 5cm (2 inches) from ground. Alignment is shown to centerlines of boxes and targets, unless otherwise noted.

Shooting boxes are approximately 1m x 1m (3 feet x 3 feet).





Drawing is Not to Scale!

Start Position: Standing in Box A, facing downrange, hands above respective shoulders. **Procedure:**

At start signal engage T1 thru T4 with only three (3) rounds each in any order.

Scoring: Shots Limited

Targets: 4 NRA D-1 paper

Rounds: 12 maximum

Start: Audible

Stop: Last shot

Penalties: Per the ICORE rulebook. Foot faults, extra shots, extra hits, procedurals and misses +5 seconds per occurrence.

Stage Setup: Place targets per drawing dimensions. Set targets T1 thru T4 at standard height with top of target 1.65 m (5 feet 6 inch) +/- 5cm (2 inches) from ground. Paint target C-zone as hard cover or use a black cutout overlay, exposing only the B-ring. Alignment is shown to centerlines of boxes and targets, unless otherwise noted. Shooting boxes are approximately 1m x 1m (3 feet x 3 feet).